



Aluminum Single-Point Load Cell

FEATURES

- Capacities 0.3–3 kg
- Aluminum construction
- Single-point 200 x 200 mm platform
- IP66 protection
- Total error better than 0.0067% of R.O.
- OIML approved
- Optional
 - o Capacity 200g at 0.8 mV/V

APPLICATIONS

- · Low capacity scales
- Precision scales
- Jewelry scales
- Pharmaceutical scales

DESCRIPTION

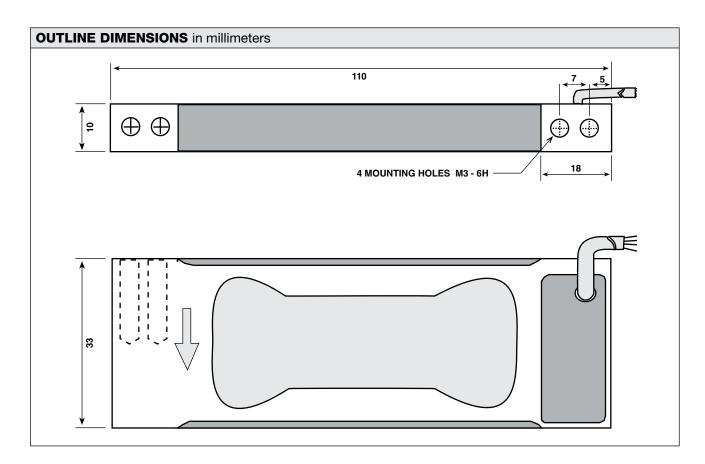
Model 1004 is a very low capacity, very high precision single-point load cell designed for direct mounting in low capacity scales and precision balances.



This load cell is suitable for applications including jewelery scales, analytical balances, medical equipment, medical and pharmaceutical research and low-level force measurement.

The Model 1004 offers up to 30000 divisions short-term precision at stable room temperature. A special two-stage humidity resistant protective coating assures long-term reliability.

An overload protection device can be easily included in the application design. A threaded hole is provided in the loading end of the load cell for this purpose.



Tedea-Huntleigh



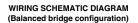
Document No.: 12002

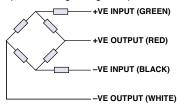
Revision: 03-Aug-2012

Aluminum Single-Point Load Cell

SPECIFICATIONS					
PARAMETER	VALUE			UNIT	
Accuracy class	C3	GW	HW	JW	
Rated capacity—R.C. (E _{max})	0.3, 0.4, 0.6, 1.2, 1.5, 3.0				kg
Rated output – R.O.	0.9			mV/V	
Rated output tolerance	0.1			±mV/V	
Zero balance	0.045			±mV/V	
Zero return, 2 minutes		0.01	0.0055	0.0033	±% of applied load
Zero return, 30 minutes	0.017				±% of applied load
Total error (per OIML R60)	0.02	0.01	0.01	0.0067	±% of rated load
Temperature effect on zero	0.004	0.004			±% of rated output/°C
Temperature effect on output	0.001	0.002			±% of load/°C
Eccentric loading error		0.0033			±% of rated load/cm
Temperature range, compensated		+5 to +40			°C
Temperature range, safe		-30 to +70			°C
Maximum safe central overload		150			% of R.C.
Ultimate central overload		250			% of R.C.
Excitation, recommended		10			VDC or VAC RMS
Excitation, maximum		15			VDC or VAC RMS
Input impedance		415±20			Ω
Output impedance		350±3			Ω
Insulation resistance		>2000			ΜΩ
Cable length		0.4			m
Cable type		4 wire, PVC, spiral shield			
Construction		Aluminum			
Environmental protection		IP66			
Platform size (max)		200 x 200			mm
Recommended torque		2.0			N*m

All specifications subject to change without notice.







Legal Disclaimer Notice

Vishay Precision Group, Inc.

Disclaimer

ALL PRODUCTS. PRODUCT SPECIFICATIONS AND DATA ARE SUBJECT TO CHANGE WITHOUT NOTICE.

Vishay Precision Group, Inc., its affiliates, agents, and employees, and all persons acting on its or their behalf (collectively, "VPG"), disclaim any and all liability for any errors, inaccuracies or incompleteness contained herein or in any other disclosure relating to any product.

The product specifications do not expand or otherwise modify VPG's terms and conditions of purchase, including but not limited to, the warranty expressed therein.

VPG makes no warranty, representation or guarantee other than as set forth in the terms and conditions of purchase. To the maximum extent permitted by applicable law, VPG disclaims (i) any and all liability arising out of the application or use of any product, (ii) any and all liability, including without limitation special, consequential or incidental damages, and (iii) any and all implied warranties, including warranties of fitness for particular purpose, non-infringement and merchantability.

Information provided in datasheets and/or specifications may vary from actual results in different applications and performance may vary over time. Statements regarding the suitability of products for certain types of applications are based on VPG's knowledge of typical requirements that are often placed on VPG products. It is the customer's responsibility to validate that a particular product with the properties described in the product specification is suitable for use in a particular application. You should ensure you have the current version of the relevant information by contacting VPG prior to performing installation or use of the product, such as on our website at vpgsensors.com.

No license, express, implied, or otherwise, to any intellectual property rights is granted by this document, or by any conduct of VPG.

The products shown herein are not designed for use in life-saving or life-sustaining applications unless otherwise expressly indicated. Customers using or selling VPG products not expressly indicated for use in such applications do so entirely at their own risk and agree to fully indemnify VPG for any damages arising or resulting from such use or sale. Please contact authorized VPG personnel to obtain written terms and conditions regarding products designed for such applications.

Product names and markings noted herein may be trademarks of their respective owners.

Copyright Vishay Precision Group, Inc., 2014. All rights reserved.

Document No.: 63999 Revision: 15-Jul-2014