μP Automatic Burner Control MPA 41xx

Automatic burner control for one-stage and modulating gas burners



- Automatic gas burner control for one-stage burners with pilot burner or direct ignition
- Continuous operation
- Configurable program sequence
- Version with or without display
- Two independent flame detectors: lonisation input Gate input
- Additional functions by extension modules
- Profibus
- Accessories
 Flame detector
 Ignition transformers
 Parameterisation and service
 box



Description

Microprocessor-controlled automatic gas burner control for intermittent and continuous operation of one-stage atmospheric burners or one-stage or modulating fanned burners.

The program sequence and times can be customised by setting software parameters.

Versions

- MPA 4111 without display
- MPA 4112 with integrated display
- MPA 4122 with metal housing and integrated display

Application

For one-stage or modulating gas burners with or without ignition gas. In particular for industrial thermoprocessing equipment to EN 746-2.

Approvals

EC type-examination certificate according to the EC Gas Appliances Directive: MPA 41xx CE-0085BU 0487

EC type-examination certificate according to the EC Pressure Equipment Directive:

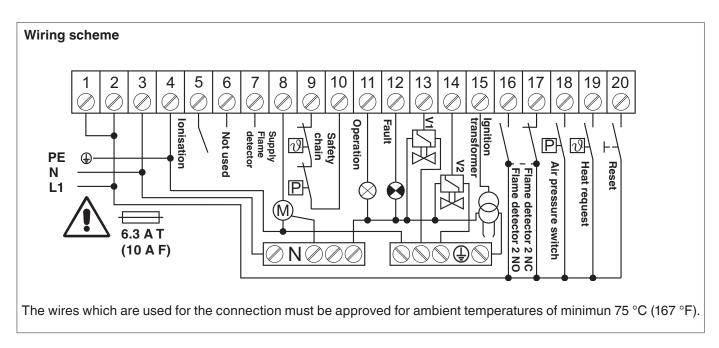
MPA 41xx CE0036

FM Approved to FM 761 UL Recognized Component per UL 372, UL 1998 and CSA C22.2. GOST / Rostechnadzor

Suitable for applications up to SIL3. Meets the requirement according to IEC 61508 (2nd Ed. 2011) Certified by TÜV Süd MPA 41xx automatic gas burners are suitable for all types of one-stage or modulating gas burners with and without ignition gas.

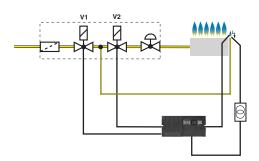
The flame is monitored either by means of an ionisation input, gate input or both inputs for burners with two flame detector positions.

- For atmospheric burners and fan burners
- Suitable for continuous operation
- MPA 4112/4122 configuration without laptop/PC via display
- Ionisation and gate inputs as flame detectors
- Extension module for Profibus communication



Example for connection

Atmospheric burner with ignition gas output

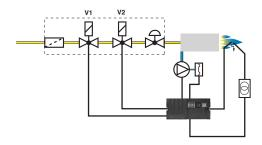


Atmospheric burner with ignition gas output.

After the heat request and an adjustable delay, the ignition is switched on and V1 and Vz are opened.

After the flame has been detected, the main gas flow V2 is opened.

Fan burner, direct ignition:



Fan burner, direct ignition of the main gas flame.

After the heat request, the fan is switched on, and the air pressure is checked by the pressure switch. After the pre-aeration time has lapsed, the ignition is switched on, and the two valves V1 and V2 are opened together.

The program sequence and times can be modified on the mounted display (MPA 4112/MPA 4122) to match each application.

A laptop or PC is not required for the modification.

The automatic burners are protected by passwords against unauthorised access.



All settings for the MPA 41xx automatic gas burners can also be made by means of a laptop/PC via MPA Vision Box.

Display modes Operation display

- Display of the current operating state
- Display of the program state
- · Display of bus address

Info display

- Display of flame quality
- Display of resettable counters for start-up, operating hours and operating cycles

Error display Display of the error memory

- Automatic activation of error messages
- · Additional information about faults
- Query of the last ten faults

Parameter display

- Password-protected functional levels for service and OEM parameter settings
- Setting of important parameters such as:

Pre-purge time
Safety time for startup phase
Post-purge time
Behaviour after flame lift-off
Operating modes of V1 and V2
Continuous or intermittent
operation

Accessories

Flame detector FLW 10 IR

IR flame detector for connection to ionisation input. Suitable for intermittent operation.

FLW 20 UV

UV flame detector for connection to ionisation input. Suitable for intermittent operation.

UV 41 (HE)/UV 42

UV flame detector for high mechanical load; metallic version. Suitable for intermittent operation.

With shutter module suitable for continuous operation

FLW 41 I

Flame safeguard module for ionisation flame monitoring. The FLW 411 is connected to the second flame guard input of the MPA 41xx.

When equipped with an extension module, for example EM 2/4, suitable for continuous operation.







Communication

MPA 41 extension module EM2/4

Additional circuit board and connector set for Profibus DP and Modbus communication.

MPA 41 extension module EM2/6

Additional circuit board for Profibus DP and Modbus communication.

PWM output for open loop control of DC fans, voltage-/current output also program state related relay outputs.

Parameter setting and service MPA 41 parameterisation and service box

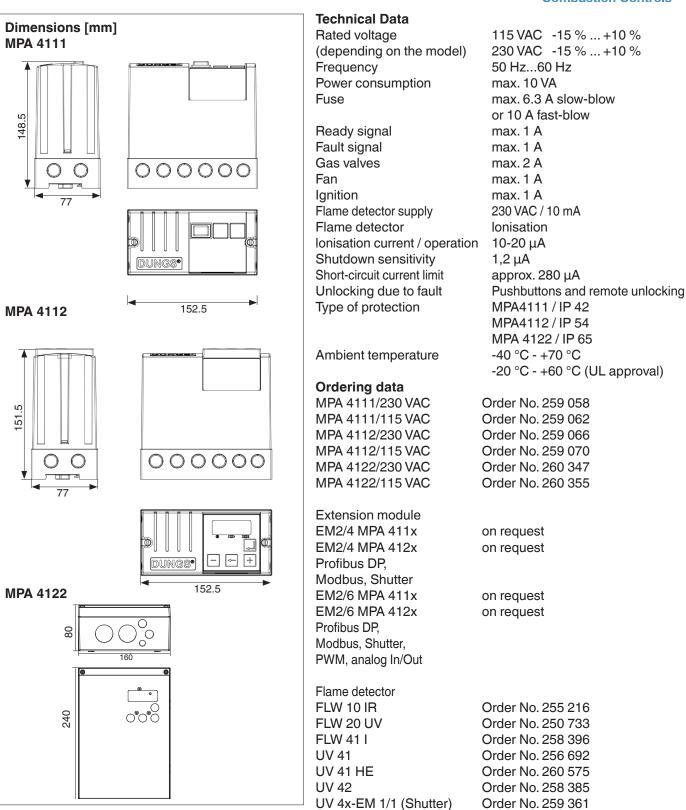
Universal support for checking devices in the field; for producing small and medium series.

MPA Vision Box

In addition to MPA41 parameterisation and service box for setting parameters via a PC/laptop.

Automatic burner control for one-stage or modulating gas burners





Subject to technical modification in the interest of technical progress.



Company address Karl Dungs GmbH & Co. KG Siemensstraße 6-10 D-73660 Urbach, Germany Phone +49 (0)7181-804-0 Fax +49 (0)7181-804-166 Postal address
Karl Dungs GmbH & Co. KG
Postfach 12 29
D-73602 Schorndorf, Germany
e-mail: info@dungs.com
Internet: www.dungs.com