Carbon Monoxide CiTiceL® Specification



A5F CiTiceL[®]

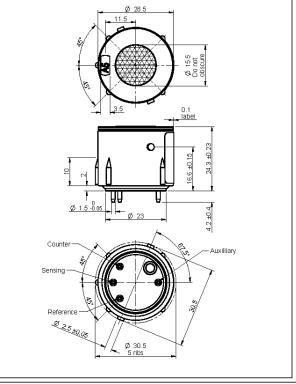
Performance Characteristics

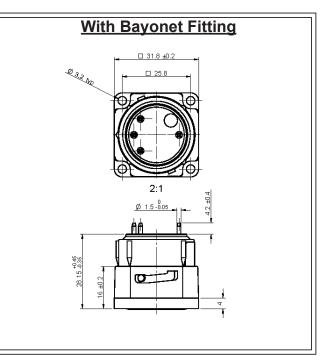
Nominal Range	0-2000ppm
Maximum Overload	4000ppm
Internal Filter	To remove acid gases
Internal Filter Life	>100,000ppm hours (1000ppm NO at 200ml/min)
Auxiliary Electrode	To compensate for maximum 2000ppm H2 cross-interference
Expected Operating Life	Three years in air
Output Signal	0.075 ± 0.025 μA/ppm
Resolution	1ppm
Temperature Range	-20°C to +50°C
Pressure Range	Atmospheric ± 10%
Pressure Coefficient	0.010% signal/mbar
T ₉₀ Response Time	< 40 seconds
Relative Humidity Range	15 to 90 % non-condensing
Typical Net Baseline Range (pure air)	-2 to +17ppm equivalent
Maximum Net Zero Shift (+20°C to +40°C)	5ppm CO equivalent
Long Term Output Drift	<2% signal loss/month
Recommended Load Resistor	10Ω
Bias Voltage	0mV or +250mV
Repeatability	<1% of signal
Output Linearity	Linear
N.B. All performance data 50%RH, and 1013mB	is based on conditions at 20°C, ar

Physical Characteristics

Colour Coding	Red
Weight	13g
Position Sensitivity	None
Storage Life	Six months in CTL container
Recommended Storage Temperature	0-20°C
Warranty Period	12 months from date of despatch

Outline Sensor Dimensions





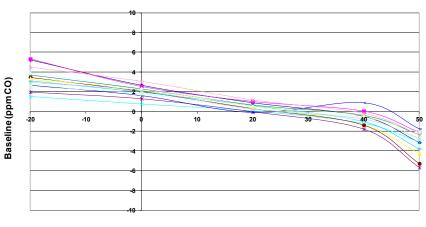
All tolerances ±0.15mm unless otherwise


Doc. Ref.: a5f Rev02 ECN:I2536 Issue 2

1st November 2011

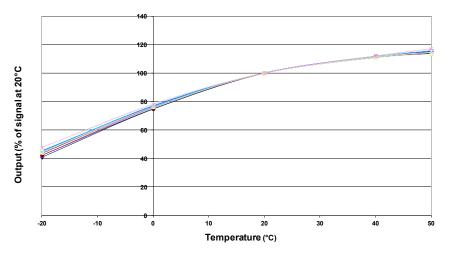
Carbon Monoxide CiTiceL® Specification

A5F CiTiceL - Typical Baseline vs Temperature





A5F CiTiceL - Typical Output vs Temperature



Cross-sensitivity Data

CiTiceLs may exhibit a response to certain gases in a sample other than the target gas. The table below shows the typical response of A5F sensors to a number of common cross-interfering gases. The figures are expressed as a percentage of the primary sensitivity (i.e. nitric oxide = 100%).

ias	Response	Gas	Response
lydrogen sulphide:	0	Hydrogen:	<1 (see note)
ulphur dioxide:	0	Hydrogen chloride:	5
litric oxide:	0	Nitrogen dioxide:	0

Every effort has been made to ensure the accuracy of this document at the time of printing. In accordance with the company's policy of continued product improvement City Technology Limited reserves the right to make product changes without notice. No liability is accepted for any consequential losses, injury or damage resulting from the use of this document or from any omissions or errors herein. The data is given for guidance only. It does not constitute a specification or an offer for sale. The products are always subject to a programme of improvement and testing which may result in some changes in the characteristics quoted. As the products may be used by the client in circumstances beyond the knowledge and control of City Technology Limited, we cannot give any warranty as to the relevance of these particulars to an application. It is the clients' responsibility to carry out the necessary tests to determine the usefulness of the products and to ensure their safety of operation in a particular application.

Performance characteristics on this data sheet outline the performance of newly supplied sensors. Output signal can drift below the lower limit over time.

Doc. Ref.: a5f Rev02 ECN:I2536 Issue 2