

# SENSiQ<sup>®</sup> Weighdisc WD 15 t ... 200 t

- The original, proven over more than 10 years, optimized to the latest state of technology
- Operating temperature from -40 °C ... 180 °C
- High precision: combined error only 0.07%
- Air chamber to the direct bolted joint, no bearing elements needed
- Extremely robust construction, IP68, overvoltage protection
- Minimum installation space
- 6-wire technology and integrated Pt100

### **Application**

- Ladle turret scale
- Ladle transfer car
- Scrap basket, roller and tundish scales
- Rail weighbridges
- Silo, container and furnace scales

#### Construction

- Very low installation height and installation space
- Two contact surfaces for a direct bolted joint
- Robust measuring element without membrane

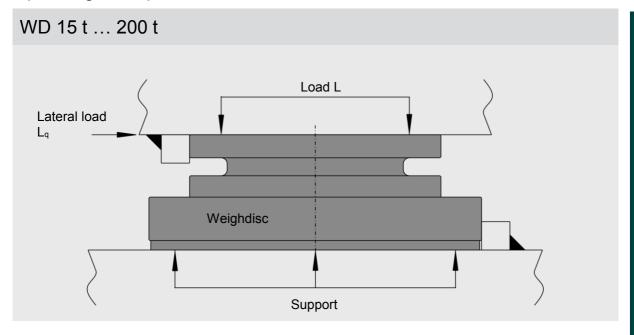


### **Function**

- Simple and cost-effective installation through direct bolted joints between the upper and lower connecting structure without moving parts
- High functional safety and availability, even with impact loads and constraining forces
- Minimum measuring value interference despite the transmission of large interference forces and moments
- For maintenance-free scales operated under harsh conditions
- High overload capability
- High reproducibility
- High long-term stability
- Connection dimensions and electrical data are compatible with the earlier design of WDI / WDI-K according to data sheet BV-D2206 / BV-D2220
- The plug connection differs from earlier designs of the WDI / WDI-K but is identical to the plug connection of the SENSiQ Weighbeam WB type series.



## **Operating Principle**





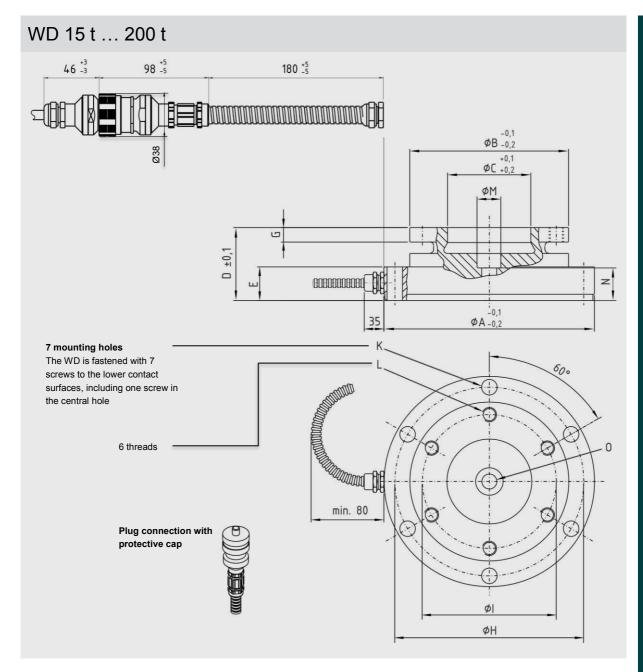
## **Technical Data**

		WD 15 t	WD 25 t	WD 50 t	WD 100 t	WD 200 t	Ref		
Nominal load	Emax	15 t	25 t	50 t	100 t	200 t			
Limit load (with $L_q = 0.15 \times L_l$ ) Limit load = max. safe load	Lı	75 t	75 t	150 t	300 t	600 t			
Breaking load (with $L_q = 0.15 \times L_d$ )	Ld	125 t	125 t	250 t	500 t	1000 t			
Max. permitted lateral load	L <sub>q, max</sub>	12 t	12 t	25 t	50 t	100 t			
Nominal characteristic value	Cn	0.54 mV / V	Emax						
Compound error	F <sub>comb</sub>		Cn						
Creepage under load (30 min)	Fcr		Cn						
Input resistance	Re		Tr						
Output resistance	Ra		Tr						
Ref- supply voltage	Usref	10 V							
Max. supply voltage	U <sub>smax</sub>	36 V							
Nominal temperature	B <sub>tn</sub>	-10 °C to +100 °C							
Operating temperature range	B <sub>tu</sub>	-40 °C to +180 °C							
Reference temperature	Tr	+22 °C							
Storage temperature range	Bts	-50 °C to +180 °C							
Temperature coefficient of the zero signal	TK₀	<u>+</u> 0.07 % / 10 K *)							
Temperature coefficient of the characteristic value	TKc	±0.15 % / 10 K *)							
Self-weight	me	10 kg	10 kg	10 kg	20 kg	47 kg			
Surface		galvanized,							
Protection class		IP68							
Cable specification		The Weighdisc has a 200 mm connection cable with plug-pin connections.  A separate, shielded cable (Ø 8.5 mm x 15 m) with socket and free cable end for the connection to the summation box is also supplied.  The following applies to the cable:  Silicon cable, bend radius: > 40 mm; temperature range: -50 °C+180 °C							
Cable connection allocation		black: input red: output yellow: sense	+ + + erature sensor ing	/ blue: / white: / green: / brown	input output sense temperatu	- - -			

<sup>\*)</sup> in isothermic state



### **Dimensions**



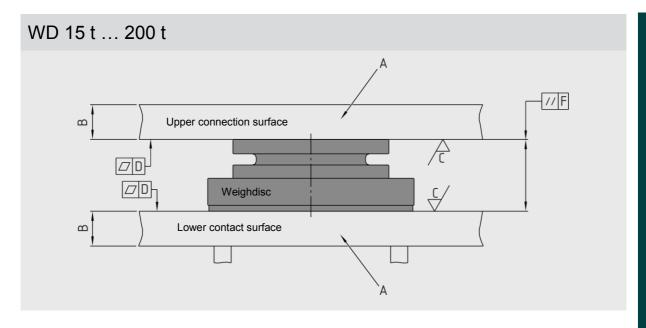
### Dimensions [mm]

Model	Α	В	С	D	E	G	Н	ı	К	L*	М	N	0
WD 15 t / 25 t	192	136	70	65	28	16	168	115	16.5	M16	26	20	16.5
WD 50 t	192	136	70	65	28	16	168	115	16.5	M16	26	24	16.5
WD 100 t	265	195	100	88	36	23	234	164	22	M20	32	32	21
WD 200 t	350	263	140	120	54	25	310	220	26	M24	38	53.5	25

<sup>\*</sup> Metric thread



## Requirements of the Quality of both Contact Surfaces



Material selection "A":

As a rule, construction steel is used of at least S235 grade.

Operating thickness "B":

This depends on the stiffness of the overall construction. The operating thickness of the contact surfaces must be large enough such that the deflection under the rated load is less than 0.05 mm.

Surface quality "C":

The average peak-to-valley height required of the contact surfaces is  $6.3~\mu m$ 

Flatness "D":

The maximum permissible flatness tolerance of each contact surface is 0.03 mm

Plane parallelism "F":

The upper and lower contact surfaces to the Weighdisc must be plan parallel to each other within at least 0.1 mm

#### Installation note:

If the WD is mounted on an interim plate, the entire unit can be removed more easily. Otherwise, the entire load has to be dismantled in order to access the middle fixing screw.



### Order numbers

Variants	Order Number				
Weighdisc with plug connection and 15 m cable					
WD 15 t	V713566B01				
WD 25 t	V713566B11				
WD 50 t	V713566B21				
WD 100 t	V713566B31				
WD 200 t	V713566B41				
Spare part: 15 m connecting cable with plug connection	V090162B01				
Spare part: 15 m connecting cable with old plug connection <sup>1)</sup>	V023643B01				
Adapter for the old 15 m connecting cable <sup>2)</sup>	V036069B10				
High-temperature cable: 15 m with plug socket	V090162B07				
Constant operation of the cable is permitted at -65 °C - 300 °C.					
Operation is permitted at <b>700</b> °C for a period of <b>up to 90 minutes</b> .					

<sup>1)</sup> Only compatible with the old design WDI-K according to data sheet (BV-D2206 / BV-D2220); relevant for cable replacement on site.

<sup>2)</sup> If the old cable remains on site and the WDI-K is swapped for a WD.