


LEN - LEG - LET - LEM - LEU series

Electrical oil level indicators



Electrical oil level indicators

LEN is a range of electrical fluid level indicators for monitoring of the fluid level into the tank.

They are directly fitted on the tank.

The float moves through the rod while the fluid level changes.

A magnet, fitted into the float, turns a reed sensor fixed into the rod.

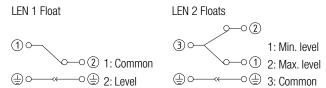
Available features:

- G 1" male threaded or flanged connections
- Adjustable size on request, to meet every size of tank
- 1 or 2 floats, to monitor the minimum level, the maximum level or both of them.

Common applications:

- Hydraulic systems
- Mobile machines
- Industrial equipment

Electrical symbol:



Note: to invert the contact status from NC to NO and vice versa, simply invert the float.

Materials

- Flange/Threaded body: Aluminium
- Tube: Brass, AISI 304 (on request)
- Float: Nylon foam, AISI 316 (on request)
- O-Ring: NBR
- Circlip: Phosphor bronze
- Contact: N.C. reed, N.O. (on request)

Electrical data

- Protection rating: IP65
- Max switching capacity: 80 W
- Max switching current: 1 A
- Max switching voltage: 250 Vac
- Fluid specific gravity: > 0.75

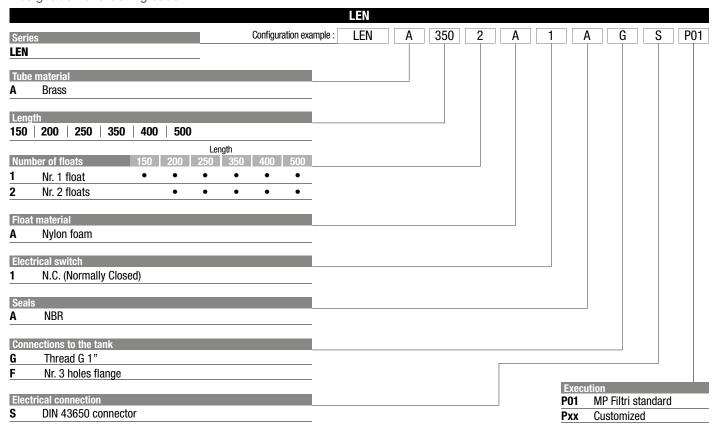
Temperature

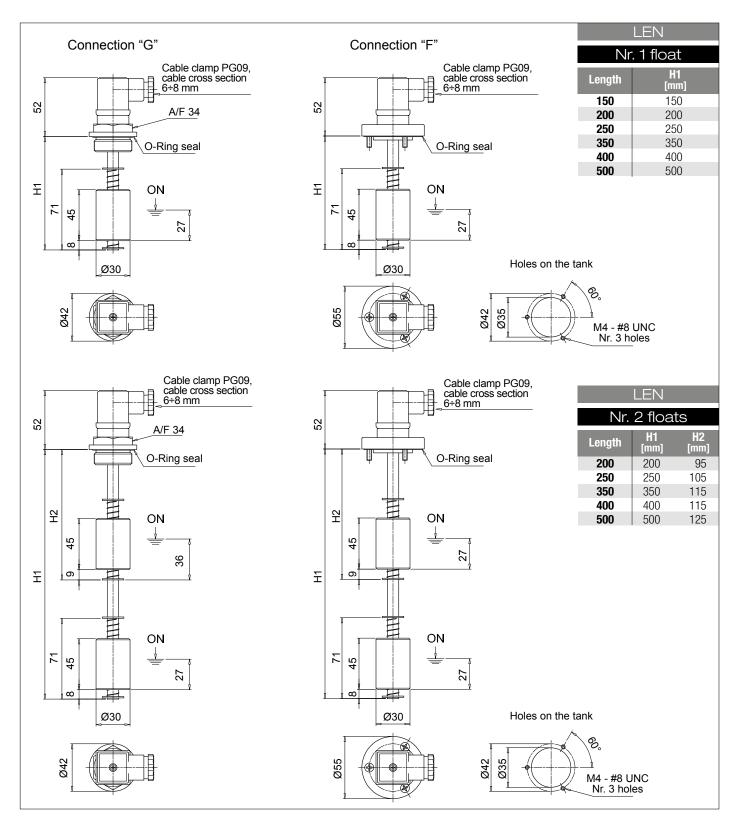
From -15 °C to + 80 °C

Weight

LEN 1 float 0.185 kg LEN 2 floats 0.230 kg







Optional

DIN 43650 CONNECTOR

Materials

- Flange: aluminum

- Rod: brass

- Float: nylon foam

- Seals: A= NBR - V= FPM

Temperature

From -15 °C to +80 °C

For temperatures outside this range, contact MP Filtri Technical and Sales Department

Electrical oil level indicators

LEG is a range of electrical fluid level indicators for monitoring of the fluid level into the tank.

They are directly fitted on the tank side.

The float moves through the rod while the fluid level changes.

A magnet, fitted into the float, turns a reed sensor fixed into the rod.

Available features:

- Flanged connections
- Adjustable size on request, to meet every size of tank
- 1 float, to monitor the minimum level or the maximum level.

Common applications:

- Hydraulic systems
- Mobile machines
- Industrial equipment

Electrical symbol:

LEG 1 Float



Note: to invert the contact status from NC to NO and vice versa, simply invert the float.

Materials

- Flange: Aluminium
- Tube: Brass
- Float: Nylon foam
- O-Ring: NBR
- Circlip: Phosphor bronze
- Contact: N.C. reed, N.O. (on request)

Electrical data

- Protection rating: IP65
- Max switching capacity: 80 W
- Max switching current: 1 A
- Max switching voltage: 250 Vac
- Fluid specific gravity: > 0.75

The electrical properties indicated are referred to resistive loads; for capacitive and inductive loads and incandescent lamps, use protection circuits.

Temperature

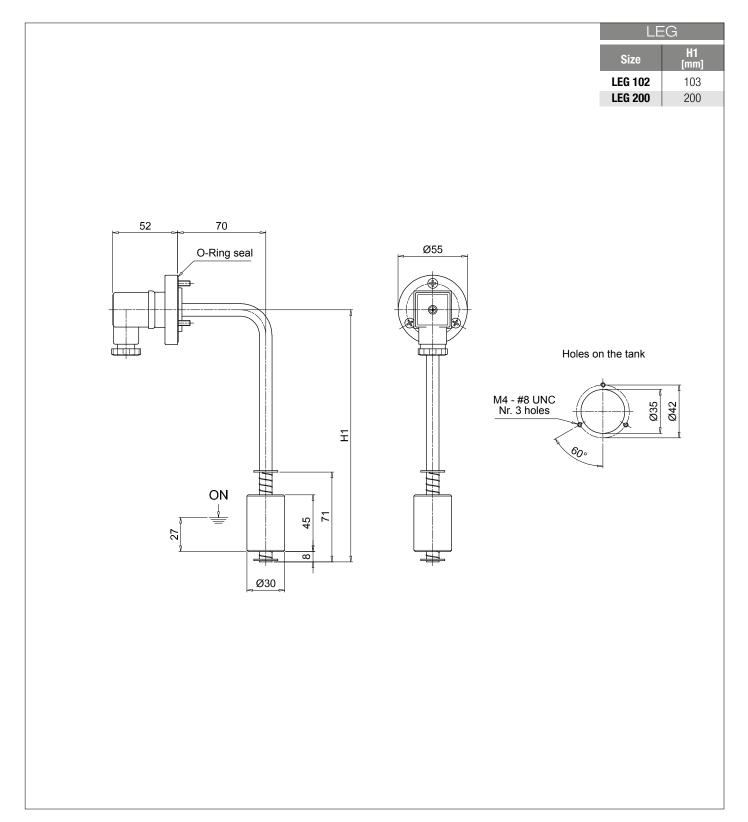
From -15 °C to + 80 °C

Weight

LEG A 102 0.19 kg LEG A 200 0.22 kg



			LEG									
Serie	S	Configuration example :	LEG	Α	200	1	Α	1	Α	F	S	P01
LEG									T'			
Tubo	material											
A	Brass											
Leng												
102	200											
Num	per of floats											
1	Nr. 1 float											
_	material											
Α	Nylon foam											
Floot	rical switch											
1	N.C. (Normally Closed)											
	, , , , , , , , , , , , , , , , , , , ,											
Seals												
Α	NBR											
Conn	ection to the tank											
Г	Nr. 3 holes flange											
Elect	rical connection								cution			
S	DIN 43650 connector							P01		Filtri st		
								Pxx	Cus	tomize	d	



Optional

DIN 43650 CONNECTOR

Materials

- Flange: aluminum

- Rod: brass

- Float: nylon foam

- Seals: A= NBR - V= FPM

Temperature

From -15 °C to +80 °C

For temperatures outside this range, contact MP Filtri Technical and Sales Department

Note: for installation onto OB Cleaning covers see page 147



Electrical oil level indicators

LET is a range of electrical fluid level indicators for monitoring of the fluid level into the tank. They are directly fitted on the tank. The float moves through the rod while the fluid level changes. A magnet, fitted into the float, turns a reed sensor fixed into the rod. The integrated thermostat allows to get a remote monitoring of the temperature.

Available features:

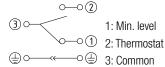
- G 1" male threaded or flanged connections
- Adjustable size on request, to meet every size of tank
- 1 float, to monitor the minimum level or the maximum level.

Common applications:

- Hydraulic systems
- Mobile machines
- Industrial equipment

Electrical symbol:

LET 2 Floats with thermostat



Note: to invert the contact status from NC to NO and vice versa, simply invert the float.

Materials

- Flange/Threaded body: Aluminium
- Tube: Brass, AISI 304 (on request)
- Float: Nylon foam, AISI 316 (on request)
- O-Ring: NBR
- Circlip: Phosphor bronze
- Contact: N.C. reed, N.O. (on request)

Electrical data

- Protection rating: IP65
- Max switching capacity: 80 W
- Max switching current: 1 A
- Max switching voltage: 250 Vac
- Fluid specific gravity: > 0.75

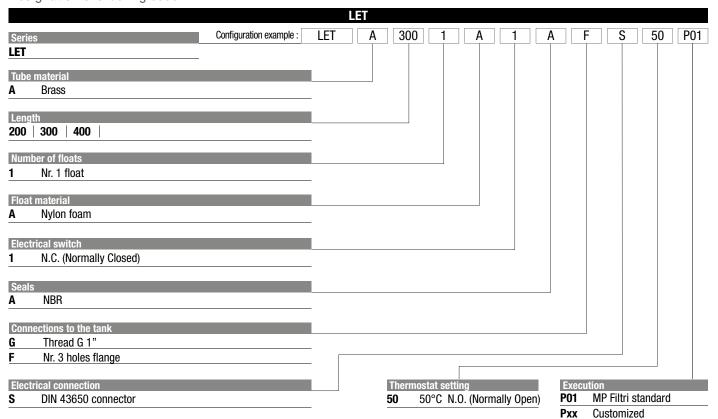
Temperature

From -15 °C to +80 °C

Weight

LET A 200 0.20 kg LET A 300 0.23 kg LET A 400 0.28 kg

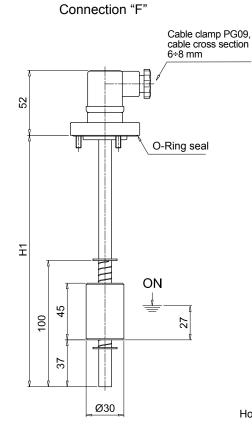


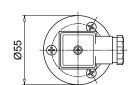


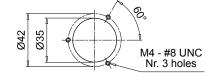


LE	LET					
Length	H1 [mm]					
200	200					
300	300					
400	400					

Connection "G" Cable clamp PG09, cable cross section 6÷8 mm 52 A/F 34 O-Ring seal Ξ ON 100 27 37 Ø30







Holes on the tank

Optional

DIN 43650 CONNECTOR

Materials

- Flange: aluminum

- Rod: brass

- Float: nylon foam

- Seals: A= NBR - V= FPM

Temperature

From -15 °C to +80 °C

For temperatures outside this range, contact MP Filtri Technical and Sales Department



Electrical oil level indicators

LEM is a range of electrical fluid level indicators for monitoring of the fluid level into the tank. They are directly fitted on the tank. The float moves through the rod while the fluid level changes. A magnet, fitted into the float, turns a reed sensor fixed into the rod. The setting point is adjustable on site, with few easy actions.

Available features:

- Flanged connections
- Adjustable size on request, to meet every size of tank
- 1 float, to monitor the minimum level or the maximum level
- Integrated thermostat, to get a remote monitoring of the temperature.

Common applications:

- Hydraulic systems
- Mobile machines
- Industrial equipment

Electrical symbol: LEM 2 Floats with thermostat LEM 1 Float 0--0(2) 1: Min. level >---- ② 1: Common 2: Thermostat

Note: to invert the contact status from NC to NO and vice versa, simply invert the float.

Materials

- Flange/Threaded body: Aluminium
- Tube: Brass
- Float: Nylon foam
- O-Ring: NBR
- Circlip: Phosphor bronze
- Float contact: N.C. reed, N.O. (on request)
- Thermostat contact: N.O., N.C. (on request)

Electrical data

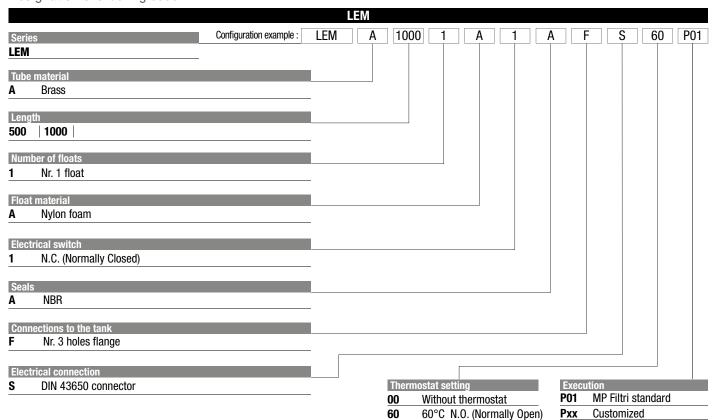
- Protection rating: IP65
- Max switching capacity: 80 W
- Max switching current: 1 A
- Max switching voltage: 250 Vac
- Fluid specific gravity: > 0.75

Temperature

From -15 °C to +80 °C

Weight LEM 0.406 kg





LE	LEM					
Length	H1 [mm]					
500	500					
1000	1000					

With thermostat Without thermostat Cable clamp PG09, cable cross section 6÷8 mm Cable clamp PG09, cable cross section 6÷8 mm 52 52 O-Ring seal O-Ring seal Ξ Ξ ON 45 118 27 ON 80 27 40 Ø30 Ø30 Holes on the tank M4 - #8 UNC Nr. 3 holes

Optional

DIN 43650 CONNECTOR

Materials

- Flange: aluminum

- Rod: brass

- Float: nylon foam

- Seals: A= NBR - V= FPM

Temperature

From -15 °C to +80 °C

For temperatures outside this range, contact MP Filtri Technical and Sales Department

Electrical oil level indicators

LEU is a range of electrical fluid level indicators for monitoring of the fluid level into the tank. They are directly fitted on the tank. The float moves through the rod while the fluid level changes. A magnet, fitted into the float, turns a reed sensor fixed into the rod. The setting point is adjustable on site, with few easy actions. They are made of stainless steel, to meet every heavy duty application.

Available features:

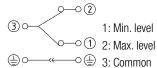
- Flanged connections
- Adjustable size on request, to meet every size of tank
- 2 floats, to monitor both the minimum level and the maximum level.

Common applications:

- Hydraulic systems
- Mobile machines
- Industrial equipment

Electrical symbol:

LEU 2 Floats



Note: to invert the contact status from NC to NO and vice versa, simply invert the float.

Materials

- Flange: Aluminium
- Tube: AISI 304
- Float: Hard rubber, AISI 316 (on request)
- O-Ring: NBR
- Circlip: AISI 304
- Float contact: N.C. reed, N.O. (on request)

Electrical data

- Protection rating: IP65
- Max switching capacity: 50 W
- Max switching current: 0.5 A
- Max switching voltage: 250 Vac
- Fluid specific gravity: > 0.75

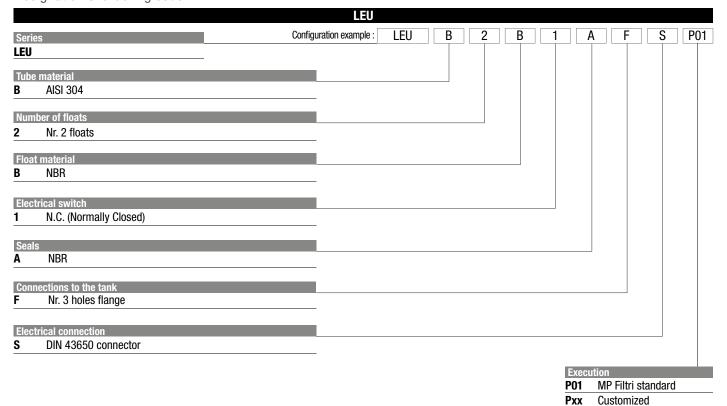
Temperature

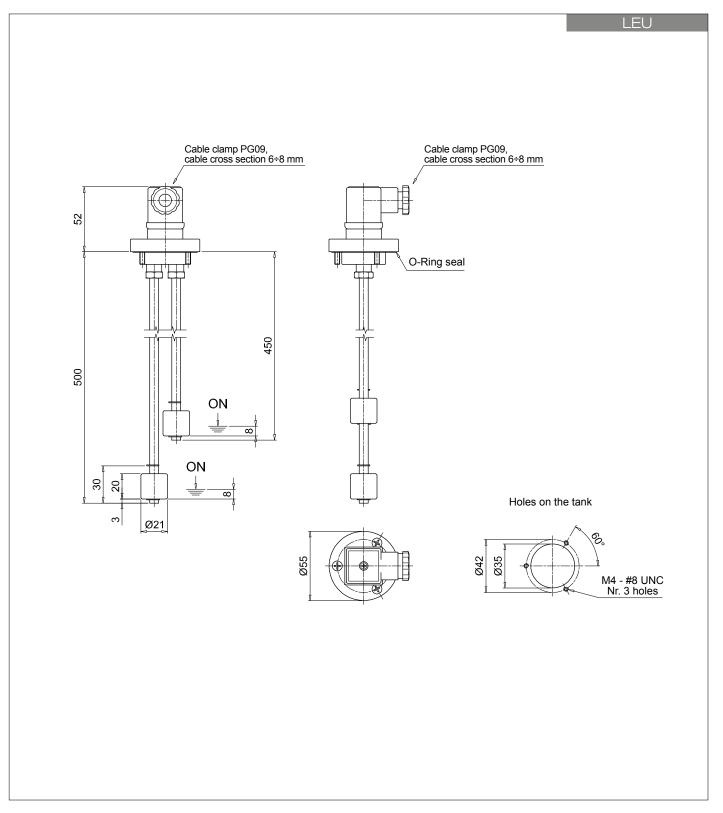
From -15 °C to + 80 °C

Weight

LEU 1 float 0.310 kg LEU 2 floats 0.415 kg







Optional

DIN 43650 CONNECTOR

Materials

- Flange: aluminum

- Rod: brass

- Float: nylon foam

- Seals: A= NBR - V= FPM

Temperature

From -15 °C to +80 °C

For temperatures outside this range, contact MP Filtri Technical and Sales Department